



MF Series Modular Flake Ice Maker – up to 1150kg MF 68 Split OX Superflake ice







XSafe

Note: Ice production rate is measured with the water temperature at 10°C and an ambient temperature of 21°C.

- Up tp 1150kg daily production rate
- Split unit supplied with evaporator only requires to be connected to remote condensing unit or central cooling system (low temperature)
- Head only ice maker: requires a separate storage bin to store the ice produced
- XSafe Natural Sanitation System
- Agion Technology resists the growth of microbes and the development of unpleasant odours
- Stainless steel auger and freezing cylinder (evaporator)
- Simple, reliable electromechanic controls
- Double protection electronic rotation sensor & drive coupling
- Low-water sensor protection
- Stainless steel finish, top cover in PS plastic with removable panels for ease of maintenance
- Includes removable air filter, water and drain hose

Condenser options

- UR Condensing unit (ambient temperature max +32°C)
- UR Condensing unit (ambient temperature max +43°C)

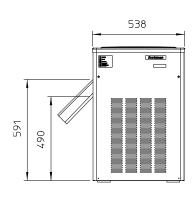
Recommended Storage Bins

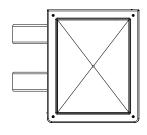
- NB 948 with CBT 48 FMCD cover 406kg storage capacity
- UBH 1100 Upright storage bin 553kg storage capacity
- SIS 1350 Ice shuttle storage system 613 + 73 + 73kg storage capacity

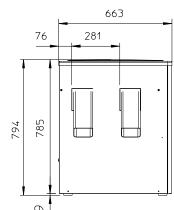




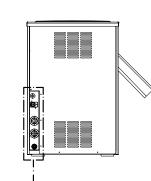
MF Series Modular Flake Ice Maker – up to 1150kg MF 68 Split OX

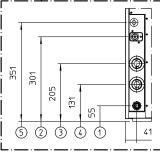






- UNIT OF MEASUREMENT: mm 1. 3/4" - OVERFLOW DRAIN
- 3/4 OVERFLOW D
 3/4" WATER INLET
- 3. 5/8" SAE R404 GAS
- 4. 3/8" SAE R404 LIQUID
- 5. CORD SET





Ice production per 24 hours

Ambient temperature / Water temperature				
	10°C / 10°C	21°C / 10°C	32°C / 21°C	
	1150	1150	1020	

Dimensions

Width:	538mm
Depth:	663mm
Height:	794mm
Nett weight:	98kg
Packed weight:	107kg

Water consumption

Air cooled version: 42.5 litres per hour

Electrical rating

Air cooled version: 230-240V, 1P+N+E, 50Hz, 290W, 15A cordset supplied

No. Circuit wire: 3 Compressor: 4600W Energy consumption: 7kW/24hr

Refrigerant type R404a

Installation distance from wall

Rear100mmSides100mmOperating requirement air temperature 10-43°C

Water connection requirements

Inlet connection: R ¼" Cold water: 5-38°C Pressure: 100-500kPa Water outlet connection: ؾ"



moffat.com.au

Australia Moffat Pty Limited

Victoria/Tasmania 740 Springvale Road Mulgrave, Victoria 3170 Telephone 03-9518 3888 Facsimile 03-9518 3833 vsales@moffat.com.au

New South Wales Telephone 02-8833 4111 nswsales@moffat.com.au

South Australia Telephone 03-9518 3888

vsales@moffat.com.au Queensland

Telephone 07-3630 8600 qldsales@moffat.com.au

Western Australia Telephone 08-9413 2400 wasales@moffat.com.au

Important Notice:

Models and specifications are subject to change without notice. This spec sheet is meant for commercial purpose only. For technical documentation please refer to our service manuals.



© Copyright Moffat Ltd AU.SM.2201

an Ali Group Company

